


PRODUCT FAMILY DATA SHEET/ BINNING AND LABELING DOCUMENT

Cree[®] XLamp[®] MT-G EasyWhite[™] LEDs



PRODUCT DESCRIPTION

The XLamp MT-G EasyWhite LED maximizes lumen density, eliminates chromaticity binning, and enables luminaire and bulb manufacturers to deliver consistent color and high efficacy light output in a new, compact, multi-die package. XLamp MT-G EasyWhite LEDs can reduce LED-to-LED color variation to within a 2-step MacAdam ellipse, 94% smaller than the total area of the corresponding ANSI C78.377 color region.

The XLamp MT-G EasyWhite LED is the perfect choice for lighting applications where high luminous flux output is required from a single, small point source. Example applications include: LED retrofit bulbs, commercial/retail display spotlights, and other indoor general illumination applications.

FEATURES

- Cree EasyWhite color temperatures
- Wide Range of operating current - up to 4 A
- 85° C binning and characterization
- Low effective thermal resistance 1.5° C/W
- High lumen density
- Wide viewing angle: 120°
- Minimum 80 CRI at 2700 K and 3000 K CCT
- Electrically neutral thermal path

APPLICATIONS

- MR, PAR and other directional retrofit bulbs
- Commercial/residential directional lighting
- General indoor/outdoor illumination

TABLE OF CONTENTS

Product Characteristics 2
Flux Characteristics 2
Relative Spectral Power
Distribution 3
Electrical Characteristics 4
Relative Luminous Flux vs Solder-
Point Temperature 4
Relative Luminous Flux vs
Current 5
Typical Spatial Distribution5
Performance Groups –
Brightness 6
Performance Groups –
Chromaticity 6
Cree EasyWhite Color
Temperatures7
Bin And Order Code Format 8
Standard Order Codes and $\operatorname{Bins} \ldots 8$
Notes
Reflow Soldering Characteristics 9
Mechanical Dimensions11
Tape and Reel12
Packaging13

Copyright © 2011 Cree, Inc. All rights reserved. The information in this document is subject to change without notice. Cree, the Cree logo and XLamp are registered trademarks and EasyWhite is a trademark of Cree, Inc.



PRODUCT CHARACTERISTICS

Characteristics	Unit	Minimum	Typical	Maximum
Viewing Angle (FWHM)	degrees		120	
ESD Classification (HBM per Mil-Std-883D)			Class 2	
Effective Thermal Resistance, Junction to Solder-point	°C/W		1.5	
LED Junction Temperatures	°C			150
DC Forward Current	mA			4000
Forward Voltage (at 1100 mA, 85° C)	V		5.6	
Temperature Coefficient of Voltage	mV/°C		-4.5	
Reverse Voltage	V			-5
Moisture Sensitivity Level Rating (MSL)			MSL 1	

FLUX CHARACTERISTICS @ 1100 MA (TJ =85° C)

The following table provides several base order codes for XLamp MT-G EasyWhite LEDs. For additional order codes, as well as a complete description of the order-code nomenclature, please reference pages 6 through 8 of this document.

Color	CCT Range	Base Order Codes Min Luminous Flux (Im) (Tj =85° C)		Order Code	
		Group	Flux (lm)		
		F0	480	MTGEZW-00-0000-0B00F040F	
	4,000 K	G0	520	MTGEZW-00-0000-0B00G040F	
		H0	560	MTGEZW-00-0000-0B00H040F	
		E0	440	MTGEZW-00-0000-0B00E035F	
	3,500 K	F0	480	MTGEZW-00-0000-0B00F035F	
EasyWhite		G0	520	MTGEZW-00-0000-0B00G035F	
4-Step		E0	440	MTGEZW-00-0000-0B00E030F	
	3,000 K	F0	480	MTGEZW-00-0000-0B00F030F	
		G0	520	MTGEZW-00-0000-0B00G030F	
		D0	400	MTGEZW-00-0000-0B00D027F	
	2,700 K	E0	440	MTGEZW-00-0000-0B00E027F	
		F0	480	MTGEZW-00-0000-0B00F027F	

Notes:

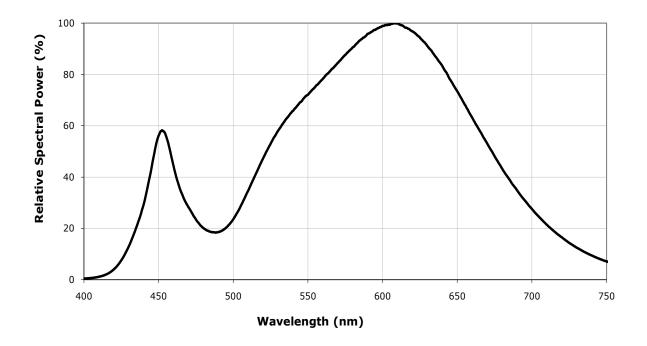
- Cree maintains a tolerance of ±7% on flux and power measurements
- Minimum CRI for EasyWhite color temperatures 27F, 27H, 30F, 30H is 80
- Minimum CRI for EasyWhite color temperatures 35F, 35H, 40F, 40H is 77
- Typical CRI for EasyWhite color temperatures 35F, 35H, 40F, 40H is 80
- Cree maintains a tolerance of ±2 on CRI measurements



Color	CCT Range	Base Order Codes Min Luminous Flux (Im) (Tj =85° C)		Order Code
		Group	Flux (lm)	
		F0	480	MTGEZW-00-0000-0B00F040H
	4,000 K	G0	520	MTGEZW-00-0000-0B00G040H
		H0	560	MTGEZW-00-0000-0B00H040H
		E0	440	MTGEZW-00-0000-0B00E035H
	3,500 K	F0	480	MTGEZW-00-0000-0B00F035H
EasyWhite		G0	520	MTGEZW-00-0000-0B00G035H
2-Step		E0	440	MTGEZW-00-0000-0B00E030H
	3,000 K	F0	480	MTGEZW-00-0000-0B00F030H
		G0	520	MTGEZW-00-0000-0B00G030H
	2,700 K	D0	400	MTGEZW-00-0000-0B00D027H
		E0	440	MTGEZW-00-0000-0B00E027H
		F0	480	MTGEZW-00-0000-0B00F027H

RELATIVE SPECTRAL POWER DISTRIBUTION (I_F = 1100 MA, T_J = 85°C, 3000K CCT)

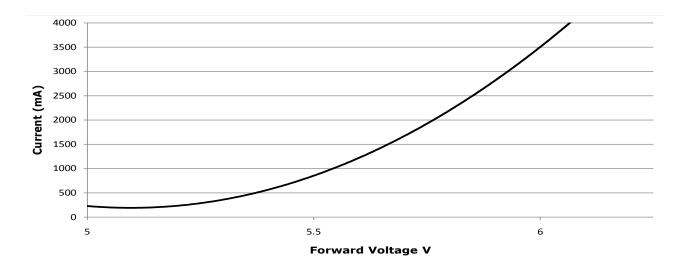
The following graph represents typical spectral output of the XLamp MT-G EasyWhite LED.





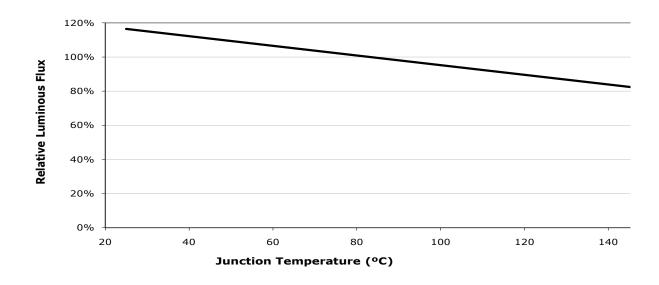
ELECTRICAL CHARACTERISTICS (T₁ = 85^{\circ}C)

The following graph represents typical electrical characteristics of the XLamp MT-G EasyWhite LED.



RELATIVE LUMINOUS FLUX VS JUNCTION TEMPERATURE ($I_F = 1100 \text{ MA}$)

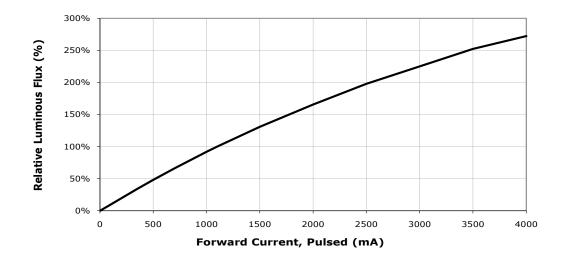
The following graph represents typical performance of the XLamp MT-G EasyWhite LED.





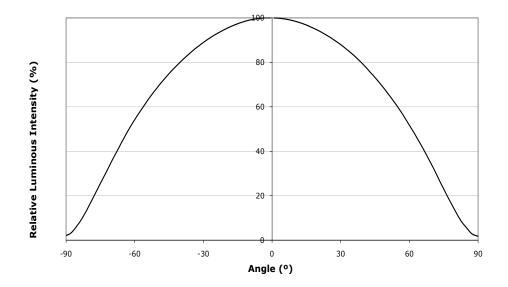
RELATIVE LUMINOUS FLUX VS CURRENT ($T_1 = 85^{\circ}C$)

The following graph represents typical performance of the XLamp MT-G EasyWhite LED.



TYPICAL SPATIAL DISTRIBUTION

The following graph represents typical performance of the XLamp MT-G EasyWhite LED.





PERFORMANCE GROUPS – BRIGHTNESS (I_F = 1100 MA, T₁ = 85°C)

XLamp MT-G EasyWhite LEDs are tested for luminosity and placed into one the following bins.

Group Code	Min. Luminous Flux @ 1100 mA, Tj=85°C	Max. Luminous Flux @ 1100 mA, Tj=85°C
D0	400	440
E0	440	480
F0	480	520
G0	520	560
HO	560	600

PERFORMANCE GROUPS – CHROMATICITY (T₁ = 85^{\circ}C)

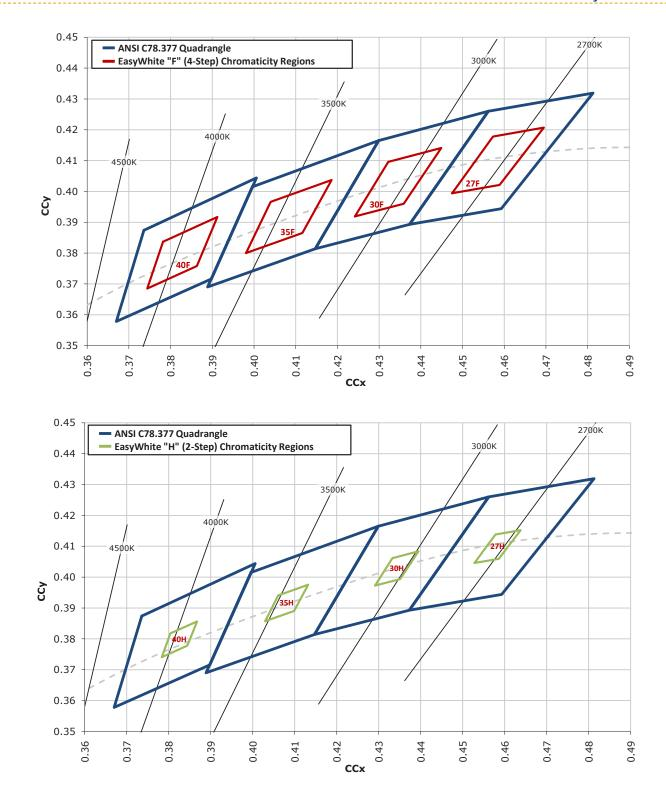
XLamp MT-G EasyWhite LEDs are tested for chromaticity and placed into one of the regions defined by the following bounding coordinates.

EasyWhite Color Temperatures – 4-Step				
Code	ССТ	x	у	
		0.3744	0.3685	
40F	4000 K	0.3782	0.3837	
401	4000 K	0.3912	0.3917	
		0.3863	0.3758	
		0.3981	0.3800	
35F	3500 K	0.4040	0.3966	
221	3500 K	0.4186	0.4037	
		0.4116	0.3865	
		0.4242	0.3919	
30F	3000 K	0.4322	0.4096	
501	3000 K	0.4449	0.4141	
		0.4359	0.3960	
		0.4475	0.3994	
27F	2700 K	0.4573	0.4178	
275		0.4695	0.4207	
		0.4589	0.4021	

EasyWhite Color Temperatures – 2-Step				
Code	ССТ	x	у	
		0.3784	0.3741	
40H	4000 K	0.3804	0.3818	
400	4000 K	0.3867	0.3857	
		0.3844	0.3778	
		0.4030	0.3857	
35H	3500 K	0.4061	0.3941	
220		0.4132	0.3976	
		0.4099	0.3890	
		0.4291	0.3973	
30H	3000 K	0.4333	0.4062	
30H	3000 K	0.4395	0.4084	
		0.4351	0.3994	
		0.4528	0.4046	
274	2700 //	0.4578	0.4138	
27H	2700 K	0.4638	0.4152	
		0.4586	0.4060	



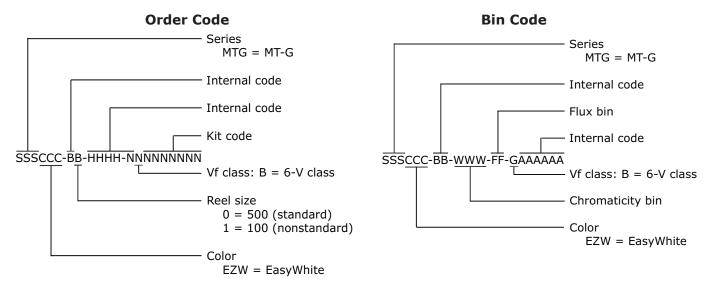
CREE EASYWHITE COLOR TEMPERATURES PLOTTED ON THE 1931 CIE CURVE ($T_1 = 85^{\circ}C$)





BIN AND ORDER CODE FORMAT

Bin codes and order codes are configured as follows:



STANDARD ORDER CODES AND BINS (XLAMP MT-G EASYWHITE)

XLamp MT-G EasyWhite LED Standard Order Codes				
Min. Luminous Flux (lm) @ 1100 mA, Tj=85°C		Chromaticity Regions	Order Code	
Group	Flux (lm)	Regions		
		EasyWhite		
D0	400	27F	MTGEZW-00-0000-0B00D027F	
DU	400	27H	MTGEZW-00-0000-0B00D027H	
		27F	MTGEZW-00-0000-0B00E027F	
		27H	MTGEZW-00-0000-0B00E027H	
=0		30F	MTGEZW-00-0000-0B00E030F	
EO	440	30H	MTGEZW-00-0000-0B00E030H	
		35F	MTGEZW-00-0000-0B00E035F	
		35H	MTGEZW-00-0000-0B00E035H	
		27F	MTGEZW-00-0000-0B00F027F	
		27H	MTGEZW-00-0000-0B00F027H	
		30F	MTGEZW-00-0000-0B00F030F	
50	100	30H	MTGEZW-00-0000-0B00F030H	
FO	480	35F	MTGEZW-00-0000-0B00F035F	
		35H	MTGEZW-00-0000-0B00F035H	
		40F	MTGEZW-00-0000-0B00F040F	
		40H	MTGEZW-00-0000-0B00F040H	
		30F	MTGEZW-00-0000-0B00G030F	
		30H	MTGEZW-00-0000-0B00G030H	
	520	35F	MTGEZW-00-0000-0B00G035F	
G0		35H	MTGEZW-00-0000-0B00G035H	
		40F	MTGEZW-00-0000-0B00G040F	
		40H	MTGEZW-00-0000-0B00G040H	
HO	560	40F	MTGEZW-00-0000-0B00H040F	
HU 560		40H	MTGEZW-00-0000-0B00H040H	

Copyright © 2011 Cree, Inc. All rights reserved. The information in this document is subject to change without notice. Cree, the Cree logo and XLamp are registered trademarks and EasyWhite is a trademark of Cree, Inc.



NOTES

Moisture Sensitivity

In testing, Cree has found XLamp MT-G EasyWhite LEDs to have unlimited floor life in conditions \leq 30°C / 85% relative humidity (RH). Moisture testing included a 168 hour soak at 85°C / 85% RH followed by 3 reflow cycles, with visual and electrical inspections at each stage.

RoHS Compliance

The levels of environmentally sensitive, persistent biologically toxic (PBT), persistent organic pollutants (POP), or otherwise restricted materials in this product are below the maximum concentration values (also referred to as the threshold limits) permitted for such substances, or are used in an exempted application, in accordance with EU Directive 2002/95/ EC on the restriction of the use of certain hazardous substances in electrical and electronic equipment (RoHS), as amended through April 21, 2006.

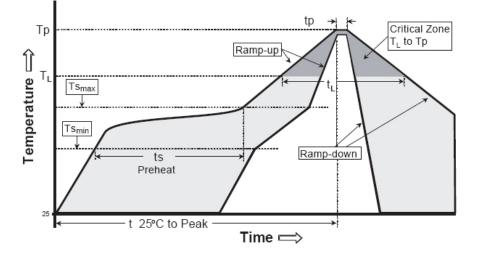
Vision Advisory Claim

WARNING. Do not look at exposed lamp in operation. Eye injury can result. For more information about LEDs and eye safety, please refer to the Cree LED Eye Safety application note.

REFLOW SOLDERING CHARACTERISTICS

In testing, Cree has found XLamp MT-G EasyWhite LEDs to be compatible with JEDEC J-STD-020C, using the parameters listed below. As a general guideline, Cree recommends that users follow the recommended soldering profile provided by the manufacturer of solder paste used.

Note that this general guideline may not apply to all PCB designs and configurations of reflow soldering equipment.





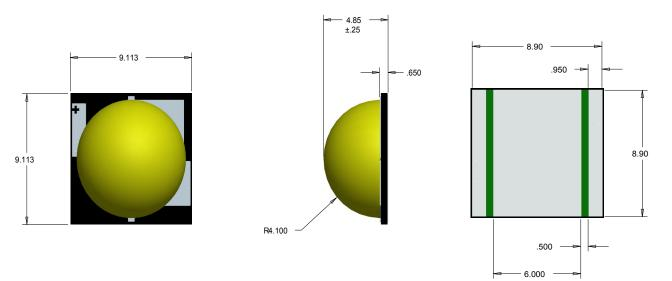
Profile Feature	Lead-Based Solder	Lead-Free Solder
Average Ramp-Up Rate (Ts _{max} to Tp)	3°C/second max.	3°C/second max.
Preheat: Temperature Min (Ts _{min})	100°C	150°C
Preheat: Temperature Max (Ts _{max})	150°C	200°C
Preheat: Time (ts _{min} to ts _{max})	60-120 seconds	60-180 seconds
Time Maintained Above: Temperature (T_L)	183°C	217°C
Time Maintained Above: Time (t_L)	60-150 seconds	60-150 seconds
Peak/Classification Temperature (Tp)	215°C	260°C
Time Within 5°C of Actual Peak Temperature (tp)	10-30 seconds	20-40 seconds
Ramp-Down Rate	6°C/second max.	6°C/second max
Time 25°C to Peak Temperature	6 minutes max.	8 minutes max.

Note: All temperatures refer to the topside of the package, measured on the package body surface.

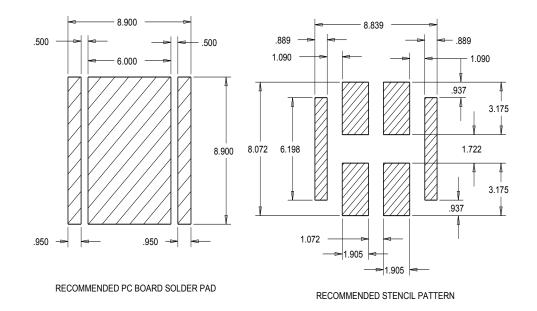




MECHANICAL DIMENSIONS

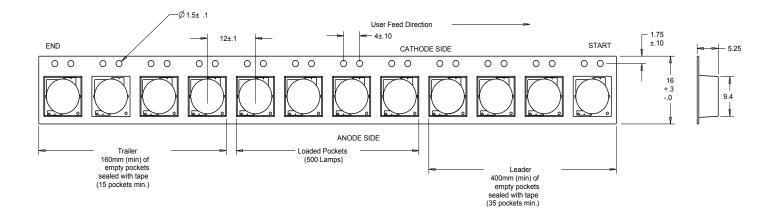


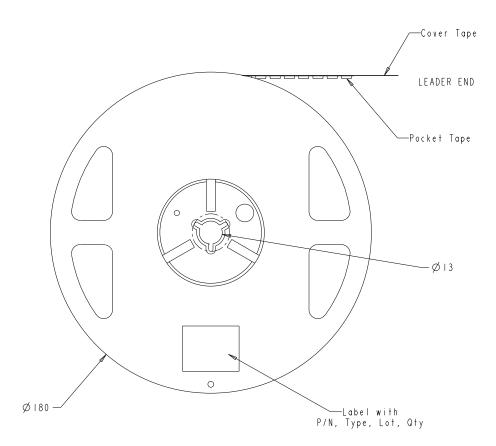
All measurements are ±.13 mm unless otherwise indicated.





TAPE AND REEL







PACKAGING

